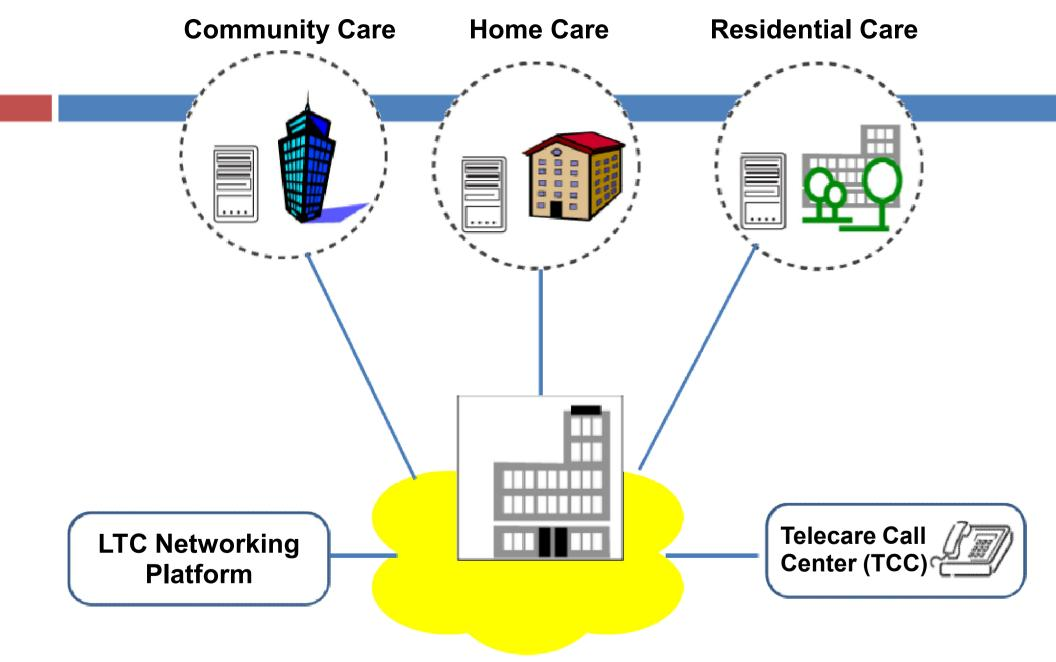
# Telecare-Home Care Model

Min-Huei (Marc) Hsu, M.D., M.Sc.

CIO, Taipei Medical University

# Agenda

- Introduction of home care model
- Live Demo
- Experiencing the service
- Q&A



**Telecare Central Station (TCS)** 

## Content of Service

- telemonitoring of physiological parameters (blood pressure and/or blood sugar)
- providing the relevant health information and medication instructions through the set top box
- offering consultations with healthcare professionals by videoconferences

## Inclusion criteria

- the elderly whose Barthel's index equals ninety or below
- the patients with diabetes mellitus or hypertension
- there might be more than one patient in the same family (caregiver with hypertension or DM)


# Telemonitoring of blood pressure and blood sugar

- All the data were uploaded to the central data base with an automatic alert system in telehealth service center.
- The on-duty staffs in the TSC would respond to any laboratory critical values and reminded patients or caregivers if they didn't upload the data as the frequency set by the physicians.
- The data were also integrated into the hospital's computerized physician order entry (CPOE) system. And the clinicians might retrieve the data in the hospital information system (HIS) directly.

## Devices

Measuremen t equipment	Display	Upload equipment	Internet	Application system
See Lary Add	TV	Home Gateway	256 K	Web-based
		(set top box)		
SU TING SU TIN		289	ADSL	

# Telemonitoring of blood pressure

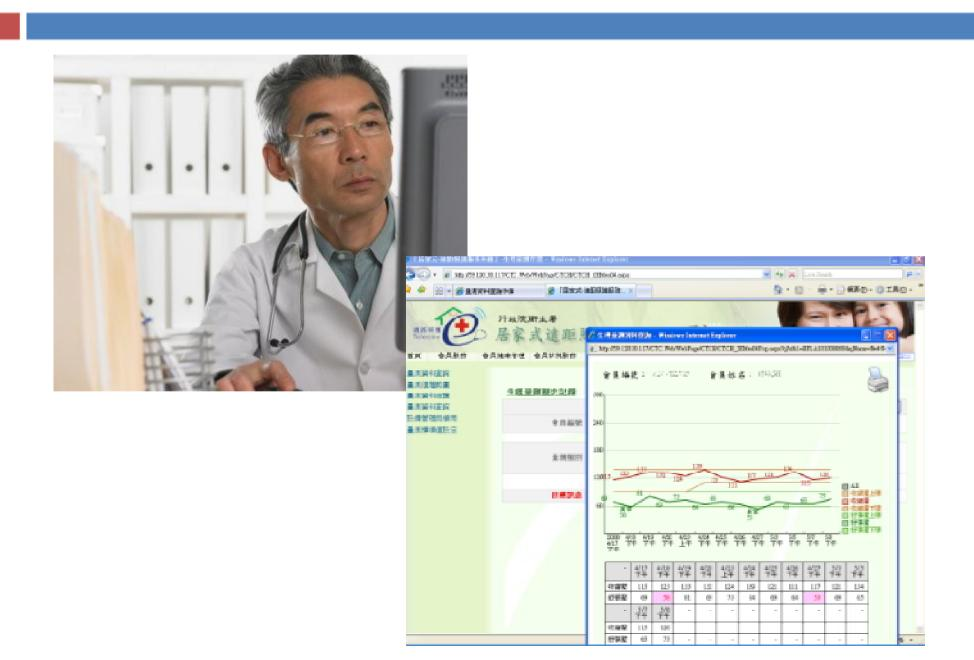


## Telecare Service Center





## Integration with CPOE of hospital



### Live Demo


- Simulation of patient's living room
- Simulation of TSC (Call center)
- How on-duty staff respond to patient's hypoglycemia



## Screen shot of set-top-box



• User Friendly: Design for Senior Citizens



1110 - 120 - 120 - 1



#### O HOME LIST 2 UPLOAD 3 HISTORY 4 VIDEO

	User Name	ID Number	Photo
1.	TEST11	Q123382312	2

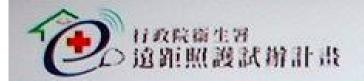
2009 ITRI, All Rights Reserved. - 系統設定 -系統日誌 -首頁 -

## Monitoring Home Gateway System



#### Upload with the Voice Guide

- Step1: Choice Your name and item
- Step2: Measurements of blood pressure/ blood sugar.
- Step3: Turn off the meter.
- Step4: Connect the meter to the system.



FUD - BUD - BUD 1





LIST

UPLOAD 3 HISTORY 4 VIDEO



**Blood Pressure** 


**Blood Sugar (Before Meals)** 

Blood Sugar (After Meals)



**Body Temperature** 

2009 ITRI, All Rights Reserved, - 系統設定 -系統日誌 -首頁 -






#### HOME 1 LIST WUPLOAD 3 HISTORY 4 VIDEO

Equipment	Systolic Pressure	Diastolic Pressure	Heart Pulse	Status
4	116	65	77	Data Uploading

2009 ITRI, All Rights Reserved. - 系統設定 ·系統日誌 ·首頁 -







#### O HOME I LIST 2 UPLOAD HISTORY 4 VIDEO

#### **Choice History Item**


**Blood Pressure** 

**Blood Sugar** 

**Body Temperature** 

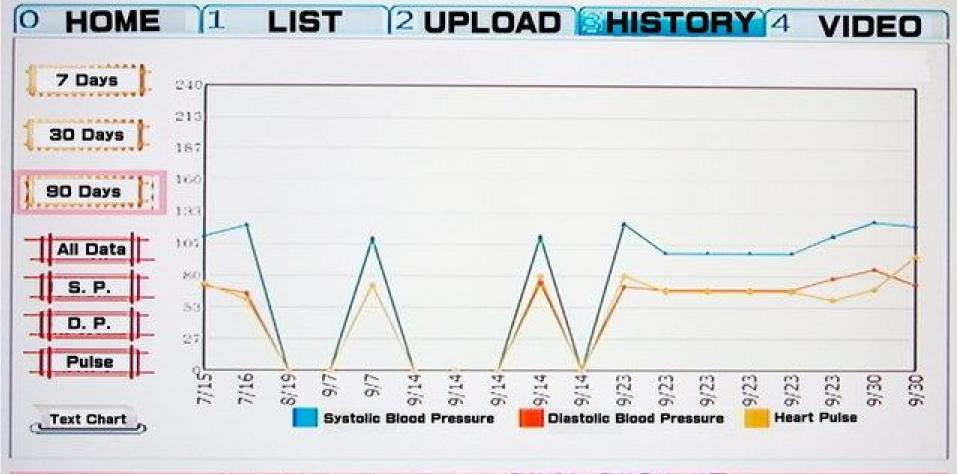
- 7 Days, 30 Days, 90 Days History Data
- Line Chart & Characters Data
- For Physician Clinic & 24/7 Emergency Service

2009 ITRI, All Rights Reserved, - 系統設定 -系統日誌 -首頁 -




HO - 320 - 520





2009 ITRI, All Rights Reserved, - 系統設定 -系統日記 -首頁 -



HO-310-520 -



#### O HOME 1 LIST 2 UPLOAD HISTORY 4 VIDEO

TEST11 前90日血壓記錄 (7/15~9/30)

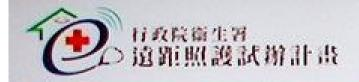
Measurement Records	Systolic Pressure (mmHg)	Diastolic Pressure (mmHg)	Heart Puise (Times)
2009/09/30 15:22	123	73	97
2009/09/30 14:37	126	86	69
2009/09/23 10:42	114	78	60
2009/09/23 10:36	99	68	67
2009/09/23 10:31	99	68	67
	2009/09/30 15:22 2009/09/30 14:37 2009/09/23 10:42 2009/09/23 10:36	Measurement Records	Measurement Records (mmHg) (mmHg)   2009/09/30 15:22 123 73   2009/09/30 14:37 126 86   2009/09/23 10:42 114 78   2009/09/23 10:36 99 68

F.B

1 / 4



2009 ITRI, All Rights Reserved, - 系統設定 ·系統日誌 ·首頁 ·







#### O HOME 1 LIST 2 UPLOAD 3 HISTORY WVIDEO

Choice Video

Hypertension

Diabetes

Dementia

General

- Tele-education Video
- Four Different Subjects:
  - Hypertension, Diabetes, Dementia, General

2009 ITRI, All Rights Reserved, - 系統設定 系統日誌 ·首頁 ·

# Experiencing the service



